

BOOK OF DESIGNS: Fire Features



BOOK OF DESIGNS

ClifRock



Table of Contents

Conversation Spaces/Partners | 3-4 Space/Layout/Building | 5-6 Fire Pit 101/Burners 101 | 7-8 Square/Round Designs | 9-15 Rectangular/Linear Designs | 16-22 Premium Designs | 23-26 Wood/Gas Fire Pits | 27-29 Outdoor Fireplaces | 30-36 Authorized Installers | 37

"The most tangible of all visible mysteries - fire." - Leigh Hunt, 1850

CONVERSATION SPACES

ClifRock

DESIGNING YOUR CONVERSATION SPACE

You have heard it said, the simple things in life make us the happiest. Few things are as enjoyable as spending time with family and friends under the stars and in the warm glow of your own backyard fire feature. In our technology-driven, "social media world," there is no better way to reconnect with the people you care most about, sitting around a backyard fire feature that is both functional and well-designed. In the following pages our aim is to help you identify a suitable design and begin planning your ideal outdoor fire feature by exploring:

- 1. Space, Layout and Seating Considerations
- 2. Construction Material Options
- 3. Fire Pit Design Options
- 4. Fuel and Burner System Options



FIRE PIT OR FIREPLACE?

Whether you decide on a fire pit or fireplace, both are welcome sources of light and warmth and provide an ambiance of relaxation. Your design decision will depend upon space, budget and your goals for your new backyard fire feature.

FIRE PIT	FIREPLACE
Social gathering space	Intimate conversation space
360 degree experience	180 degree experience
Campfire environment	Romantic Environment
Open to the elements	Protected from wind
Won't obstruct view	Provides a focal point
Ideal for groups	Perfect for smaller gatherings

At ClifRock, we believe a fire feature should not only add value to your property but enhance the quality of your time spent with loved ones. Our goal is to help you create the perfect fire feature for your backyard space and lifestyle. Our *Fire Feature Book of Designs* will help you better understand your options in terms of size, layout, type and overall design.

PARTNERS

ClifRock

As a leader in Outdoor Living design and construction innovation, ClifRock has built a reputation for delivering value and quality to our end customers. Accordingly, we only partner with companies and manufacturers who share these same values. We have evaluated a multitude of gas and wood fire systems, and from these products have selected the best-in-class to become our partners. We believe that each of these manufacturers excel in terms of quality, innovation and safety.



Firegear is a leader in the outdoor fire feature industry, designing and manufacturing a full line of gas fire pits and gas fireplace burner systems and accessories.



Hearth Product Controls Company (HPC) has built their reputation on gas fire feature safety technology, and are a leader in gas fire pit innovation, offering a comprehensive line of fire burners and accessories.

blazingbeats

Blazing Beats patent-pending, fire pit insert with dancing flame technology allows you to experience your favorite songs like never before as hundreds of individual flames dance to the music. breeo

Developed by an Amish inventor and manufactured in Lancaster, PA, Breeo's patented "smoke less" fire pit burners have brought innovation and luxury to the wood burning campfire culture.



Olympia Chimney Supply is a leading designer and manufacturer of fireplace systems. In collaboration with ClifRock, Olympia has designed and developed an engineered outdoor fireplace system.

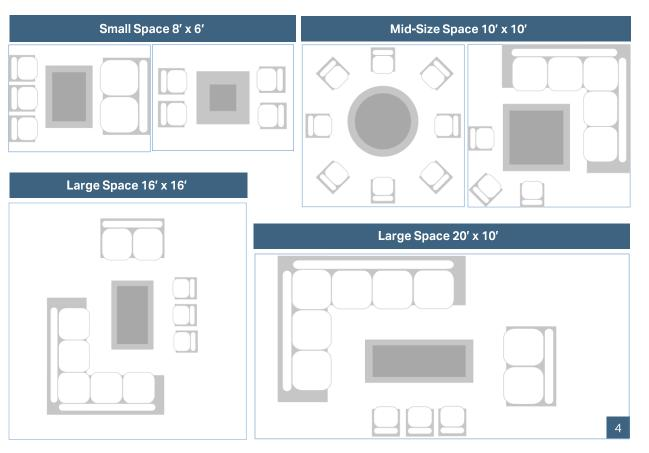
1 SPACE & LAYOUT

ClifRock

When planning your fire and conversation space it is important to consider:

 the number of guests you want to be able to host,
the amount of space you have available for your fire feature,
the fire feature's proximity to the home,
pedestrian traffic patterns, and
fire feature safety considerations.

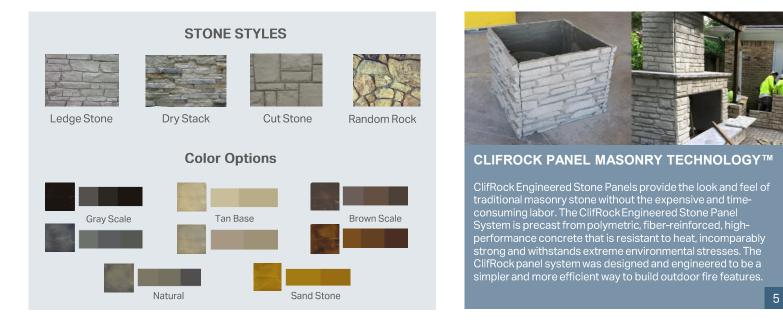
On this page you will find four common size spaces and examples of fire pit seating layouts. Your ClifRock installer can help you discover your own optimal design.



2 Building

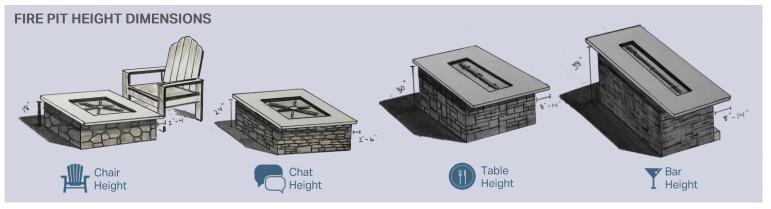
ClifRock

It is important to consider the materials that will be used to build your new outdoor fire feature. Traditional masonry materials, such as natural and manufactured stone, wall block and mortar are vulnerable to cracking when exposed to high temperatures. The potential for cracking is further exacerbated in an outdoor fire feature by the common presence of water. Selecting materials engineered to resist high temperatures and harsh outdoor elements is critical to long term durability and enjoyment. You will also want to select a building material with aesthetics that complement your existing landscape and home.



3FIRE PIT 101


ClifRock



COUNTER TO BASE DIMENSIONS

COUNTER SPACE





4 BURNERS 101

ClifRock

When planning your fire feature you will want identify what fuel source makes the most sense for your backyard space. Are there any combustibles surrounding the space? Do you have a natural gas line available? Do you prefer the look and feel of a wood fire?

FUEL SOURCE





Gas (NG/LP)

Wood

GAS BURNERSIGNITION TYPESWOOD BURNERSImage: Square BurnerImage: Square Burner</td

Square Bowl

SQUARE & ROUND GAS FIRE PITS

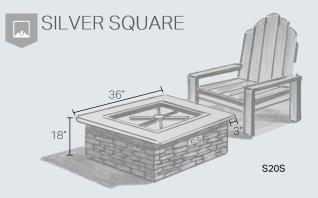


S-SERIES Gas Fire Pit



The **Firegear Square Burner** is constructed entirely of 304 stainless steel and offers an internal dam system to prevent water from getting into the gas line. The burner is available in match-lit or push-button ignition and is UL Listed and ANSI Certified.





DESCRIPTION

Firegear Square 20" Match-Throw Burner built into a Chair Height 30" x 30" engineered stone base with a 36" x 36" countertop.

Silver+ Upgrade: Firegear Square 20" Push-Button Burner

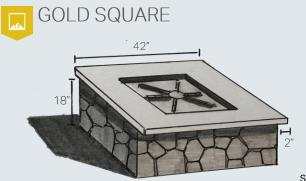
Firegear Square Burner

- > FPB20-SQ-NG/LP Match-Throw
- 65,000 BTU
- Available NG or LP



S-SERIES





S26G

DESCRIPTION

Firegear Square 26" Match-Lit Burner built into a Chair Height 38" x 38" engineered stone base with a 42" x 42" countertop.

Gold+ Upgrade: Firegear 26" Square Push-Button Burner

Firegear Square Burner

FPB26-SQ-NG/LP Match-Lit


AVAILABLE IN: 📲 Chair Chair

- 65,000 BTU
- > Available NG or LP



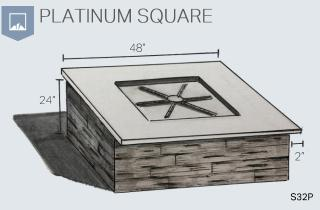


S-SERIES



The S-Series Platinum offers a large 30" Firegear burner and is available in Chair, Chat, Table and Bar heights.





DESCRIPTION

Firegear Square 32" Match-Throw Burner built into a Chat Height 44" x 44" engineered stone base with a 48" x 48" countertop.

Platinum+ Upgrade: Firegear Square 32" Push-Button Burner

Chat

Height

Firegear Square Burner

- ► FPB32-SQ-NG/LP Match-Lit
- 65,000 BTU | 75,000 BTU
- Available NG or LP

AVAILABLE I



C-SERIES



The **HPC Round Penta Burner** is constructed entirely of 304 stainless steel and is available in match lit, push button, or electronic ignition. HPC firepits are CSA Listed and ANSI certified.



SILVER ROUND

DESCRIPTION

HPC Round 19" Match-Lit Penta Burner built into a Chair Height 38" engineered stone base with a 46" countertop.

Silver+ Upgrade: HPC Round 19" Push-Start Burner

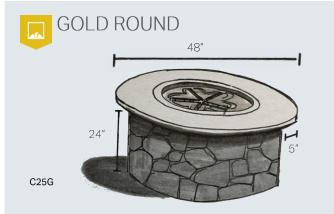
HPC Round Penta Burner

- Penta25-RO-NG/LP Match-Lit
- ≻ 65,000 BTU
- Available NG or LP



C-SERIES





DESCRIPTION

HPC Round 25" Match-Lit Penta Burner built into a Chat Height 38" engineered stone base with a 48" countertop.

Gold+ Upgrade: HPC Round 25" Push-Start Burner

HPC Round Penta Burner


- Penta25-RO-NG/LP Match-Lit
- 65,000 BTU | 90,000 BTU \geq
- Available NG or LP >

Table AVAILABLE IN: 💾 Chair Chair



C-SERIES







DESCRIPTION

HPC Round 31" Match-Lit Penta Burner built into a Table Height 42" engineered stone base with a 62" countertop.

Platinum+ Upgrade: HPC Round 31" Push-Button Penta Burner

Chat

HPC Round Penta Burner

- > PENTA31-RO-NG/LP
- > 65,000 BTU | **140,000 BTU**

Chair Height

Available NG or LP

AVAILABLE IN:



Table

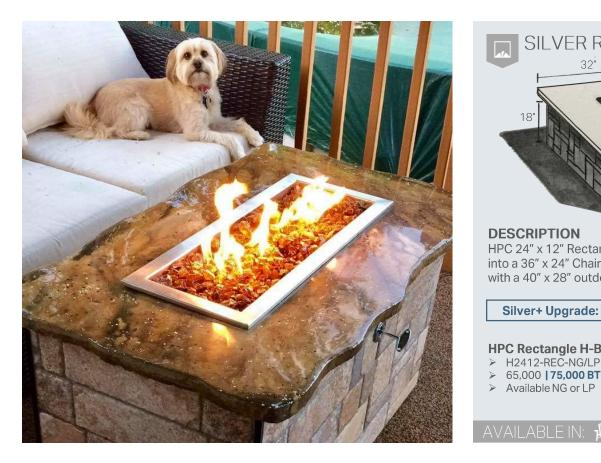
✓ Bar Height

14

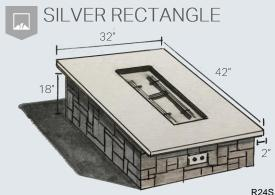
RECTANGULAR & LINEAR FIRE PITS



R-SERIES







DESCRIPTION

HPC 24" x 12" Rectangle Match Lit H-Burner built into a 36" x 24" Chair Height engineered stone base with a 40" x 28" outdoor countertop.

Silver+ Upgrade: HPC Push-Button H-Burner

HPC Rectangle H-Burner

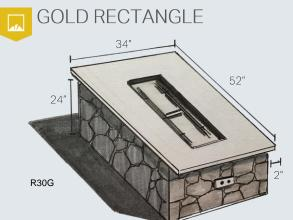
- H2412-REC-NG/LP Match-Lit
- 65,000 | 75,000 BTU >
- \geq Available NG or LP



Height

R-SERIES





DESCRIPTION

HPC 30" x 12" Rectangle Match-Lit H-Burner built into a 48" x 30" Chat Height engineered stone base with a 52" x 34" countertop.

Gold+ Upgrade: HPC Push-Button H-Burner

Chat Height

Height

HPC Rectangle H-Burner

- H3012-REC-NG/LP Match-Lit
- 65,000 | 90,000 BTU \geq
- Available NG or LP



The R-Series fire pits are ideal for increasing the size of your conversation space. Pictured below is a custom example of rectangle fire pit with radius bench seating wall.



R-SERIES





PLATINUM RECTANGLE

DESCRIPTION

HPC 36" x 14" Rectangle Match Lit H-Burner built into a 50" x 28" Table Height engineered stone base with a 70" x 48" outdoor countertop.

Platinum+ Upgrade: HPC Push-Button S or H Burner

Chair

Chat

HPC Rectangle H-Burner


- > H3614-REC-NG/LP Match-Lit
- > 65,000 | **90,000 BTU**
- > Available NG or LP

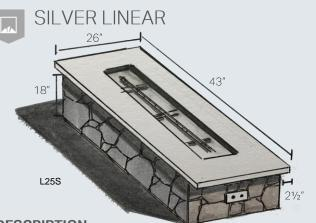


18

L-SERIES







DESCRIPTION

HPC Linear 25" x 8" Match-Lit Interlink T-Burner built into a 38.5" x 21.5" Chair Height engineered stone base with a 43" x 26" outdoor countertop.

Silver+ Upgrade: HPC Linear 25" x 8" Push-Start Burner

Chat

HPC Linear T-Burner

> T258-L-NG/LP Match-Lit

AVAILABLE IN: 💾 Chair


- 50,000 BTU
- > Available NG or LP

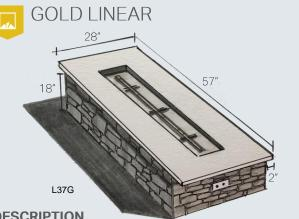


19

L-SERIES







DESCRIPTION

HPC Linear 37" x 8" Match-Lit Interlink T-Burner built into a 53" x 24" Chair Height engineered stone base with a 57" x 28" outdoor countertop.

Gold+ Upgrade: HPC Linear 37" x 8" Push-Start Burner

HPC Linear T-Burner

T378-L-NG/LP Match-Lit

AVAILABLE IN: Height

- > 65,000 | 75,000 BTU
- Available NG or LP



20

Chat

L-SERIES

PLATINUM LINEAR



The Platinum Linear Fire Pit is the perfect option for larger spaces and can accommodate a variety of seating arrangements including outdoor sectionals and lounge benches



L49P

DESCRIPTION

HPC Linear 49" x 8" Match-Lit Interlink T-Burner built into a 65" x 24" Chat Height engineered stone base with a 69" x 28" outdoor countertop.

Gold+ Upgrade: HPC Linear 49" x 8" Push-Start Burner

HPC Linear T-Burner

- T498-L-NG/LP Match-Lit
- > 65,000 | 90,000 BTU
- Available NG or LP

FIRE PIT ACCESSORIES

ClifRock



Woodland Logs







Campfire Logs

Western Pine

LAVA ROCK

LOG STYLES

Birch Loas

Lava Rock



Lava Stone



River Rock

GLASS OPTIONS

FPGI BI ACKREFI

FPGLCLEAR



EPGI PACIFICBI UF





FPGI BLACK



EPGI PACBI UEBEE





FPGLEVERGREEN FPGLLIGHTGREEN

FPGLGRAYREFLEC

FPGI PLATINUM



FPGLBRONZE **FPGI BRN7RFFI**



FPGLCOPPER **FPGLSTARFIRI**

GLASS WIND GUARDS

Fire pits are wide open to wind and the elements, making glass wind guards important to the operation and safety of your new fire feature.





Square Wind Guard



Linear Wind Guard







P-SERIES

blazingbeats | 🗖 ClifRock



FIRE+MUSIC

Blazing Beats Dancing Flame fire pits are the ultimate in backyard entertainment. This technology allows you to experience your favorite songs like never before as the flames dance to the music. Blazing Beats is perfect for gathering with loved ones and enjoying music+fire.



PREMIUM OUTDOOR AUDIO

Marine-grade, weather-resistant audio components. Available as Self-Contained (SAS) or Component (CAS) audio system.



FIRE SYNC CHAMBER

The heart and soul of the Blazing Beats fire pit. The chamber guides fuel source, along with sound waves up through the burner.



VISUALIZATION BURNER

Made from 14-gauge 304 stainless steel, the burner illuminates sound waves with fire being forced through micro-perforated holes, allowing you to see your music in a multidimensional sound-flame experience.





DANCING FLAME TECHNOLOGY

Blazing Beats' patent-pending industry-first, sound visualization burner creates a precise fire-to-sound reaction that dynamically represents the sound of music with flames.



BLUETOOTH CAPABLE & MORE

Easily sync with any Bluetooth[®] device and stream music. Additionally, an auxiliary input provides you even more connection options.



DRIVEN BY SCIENCE

The flames synchronization is due to physics, rather than valves or electronics which could fail, as the flames "dance" due to variations in air pressure caused by sound waves,



SIMPLE FUEL SYSTEM

Blazing Beats standard-size dancing fire pits can be fueled by either propane or natural gas.

DANCING FIRE

DANCING FLAME BURNER 24

BB19P

DESCRIPTION

Blazing Beats 19" Dancing Flame Burner built into a Chat Height 30" x 30" engineered stone base with a 36" x 36" outdoor countertop. Includes built-in outdoor Audio Systems.

Upgrade: Blazing Beats 24" Square Burner

Dancing Flame Burner

- BB19-SQ-NG/LP Match-Lit
- 120,000+ | 140,000 BTU
- Available NG or LP

Chat Table Height Bar Height AVAII ABI F IN





SIGNATURE STUMP

ClifRock

STUMP FIRE PIT

As seen on the DIY Networks, Turf Wars, the ClifRock signature Tree Stump fire pit is a popular alternative to the traditional masonry round fire pit.





STUMP FIRE PIT

DESCRIPTION

Small Stump fire pit has 36" top with Chair height base, and is fitted with either a Zentro Basic 29" Round wood insert or HPC 25" Match-Lit Burner for gas option.

Upgrade: Zentro 24" Stainless or HPC 25" Push Button

Large Stump fire pit has 44" base and is available in Chair or Chat height, and is fitted with either Zentro Basic 24" Round insert for wood burning or HPC 31" Match-Lit Burner for gas option.

Upgrade: Zentro 30" Stainless or HPC 31" Push Button



AVAILABLE IN

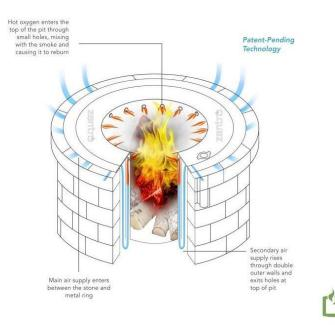




SMOKELESS FIRE PITS

breeo | 🕅 ClifRock

Breeo's patent-pending smokeless technology allows you to enjoy an old-fashioned, wood burning fire while virtually eliminating smoke, allowing for easy breathing while playing guitar, sipping hot cocoa or swapping stories.





Z-SERIES







30

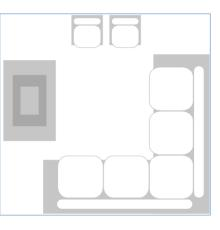


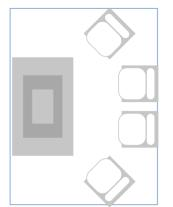
Wood & Gas Outdoor Fireplaces

The centerpiece of the Outdoor Room is the outdoor fireplace. Whether traditional wood burning or a modern linear see-through design, the outdoor fireplace is the perfect way to complete an outdoor space while adding a gathering spot for family and friends. ZFP









SMALL SPACE

The Zentro Fireplace fits well into smaller spaces and utilizes Breeo's patent pending "smoke less" technology to ensure you get all the benefits of a wood fueled fireplace without the smoke.



ZFP

Description

24" x 24" Zentro Fire Box with 4' Flue built into 4' Wide Engineered Stone Base with a total height of 5'.

Zentro+: 304 Stainless Fire Box

Zentro Insert

- > 24"x24"x30" Fire Box
- > 4' Flue pipe and cap
- ➢ Wood grate included



32

OFP





CR OLYMPIA



DESCRIPTION

9' tall x 5' standard base outdoor fireplace with an Olympia 304 Stainless Steel one piece insulated Fire Box and Smoke Chamber and Flue Pipe.

Olympia Wood Fireplace

- > All 304 Stainless Steel
- Engineered Firebox, Smoke Chamber & Screen
- > 4' Flue Pipe and Chimney Cap

Optional Upgrades

Copper Chimney Shroud Built-in wood box 8' Insulated Flue Pipe Extended Hearth Built-in seating wall



OFP

FIREPLACES ACCESORIES

ClifRock



CHIMNEY SHROUDS



New Yorker



New Englander

Available Size: $42^{"}W \times 26^{"}D \times 28^{"}H$

OPTIONAL

DPTIONAL

Olympia Chimney has precision engineered a full line of chimney shrouds for ClifRock Outdoor Fireplace designs that provide the perfect finishing touch to your outdoor room. Available in copper and 304 stainless steel ("plain" or powder coated).

NEUEX REFRACTORY

Refractory panels that assist with heat containment and heat reflection and enhance the overall performance of your outdoor fireplace fire box.



LFP-SERIES







DESCRIPTION

Firegear 36" Kalea Bay Linear Outdoor Fireplace with Thermocouple Flame Sense and electronic ignition built into a 60" x 42" contemporary engineered stone fireplace.

Available in: See through or Solid Reflective Back

36" Kalea Bay

> 304 Stainless Steel

- > Electronic Ignition
- Thermocouple Flame Sense
- > On/Off/Hi/Lo Remote Control
- > 31,000 BTUs







LFP-SERIES



SILVER RUSTIC

DESCRIPTION

Firegear 36" Kalea Bay Linear Outdoor Fireplace with Thermocouple Flame Sense and electronic ignition built into a 60" x 72" rustic engineered stone fireplace.

36" Kalea Bay

> 304 Stainless Steel

- Electronic Ignition
- > Thermocouple Flame Sense
- > On/Off/Hi/Lo Remote Control
- > 31,000 BTUs







SLFP-R



DESCRIPTION

Firegear 48" Kalea Bay Linear Outdoor Fireplace with Thermocouple Flame Sense and electronic ignition built into a 60" x 54" contemporary engineered stone fireplace.

48" Kalea Bay

> 304 Stainless Steel

- Electronic Ignition
- Thermal Couple Flame Sense
- > On/Off/Hi/Lo Remote Control
- > 43,000 BTUs





54"



GI FP

LFP-SERIES





PLATINUM MODERN

DESCRIPTION

Firegear 60" Kalea Bay Linear Outdoor Fireplace with Thermocouple Flame Sense and electronic ignition built into a 90" x 54" contemporary engineered stone fireplace.

60" Kalea Bay

> 304 Stainless Steel

- Electronic Ignition
- > Thermocouple Flame Sense
- > On/Off/Hi/Lo Remote Control
- > 50,000 BTUs





42"





PLATINUM+ MODERN

DESCRIPTION

Firegear 72" Kalea Bay Linear Outdoor Fireplace with Thermocouple Flame Sense and electronic ignition built into a 120" x 42" contemporary engineered stone fireplace.


72" Kalea Bay

> 304 Stainless Steel

- > Electronic Ignition
- Thermal Couple Flame Sense
- > On/Off/Hi/Lo Remote Control
- > 65,000 BTUs



CERTIFIED INSTALLERS



All ClifRock Installers are Factory Trained and Authorized

ClifRock



Certified Installers

ClifRock outdoor living construction system is only available through local, factory-qualified contractors, who are trained and authorized to design and install your fire features, outdoor kitchens, and other outdoor living projects. When you hire a ClifRock Authorized Installer, you can rest assured that you are in the hands of a trained construction professional.

For more info visit: www.ClifRock.com/Outdoor-Fire-Features/





4 Center St Merrimack, NH 03054 (603) 792-3466